



Disabling Guest Mode for Facebook Messenger Chat Bubble

Guest mode is enabled by default for every Facebook page. To disable this feature please follow these steps:


Step 1: Go to the Facebook page related to this chat bubble and on the left navigation menu (when viewing from desktop) click on "**Settings**".

 and or type unknown

Step 2: Click on the left navigation menu for "**Messaging**" and then scroll down the main page until you see "**Add Messenger to your website**" and click "**Get Started**"

 and or type unknown

Step 3: In the opened window you'll need to click next until you see the "**Let People Chat as a Guest**" setting and disable the corresponding toggle.

 and or type unknown

Revision #1

Created 7 October 2023 07:41:27 by Cindy

Updated 7 October 2023 07:42:54 by Cindy