



How to Unarchive a tag

Should you decide you want to place a previously archived tag back into active status simply follow these steps.

1. Click on your brand avatar and then select "**Manage / Integrate**"


 and or type unknown

2. On the left side of the navigation menu click on "**Tag Manager**"

 and or type unknown

3. Scroll to the bottom and find the section labeled "**Archived**"

4. Click the icon as per the below image and that tag will be made active once again.

 and or type unknown

Revision #1

Created 7 October 2023 13:03:48 by Cindy

Updated 7 October 2023 13:04:58 by Cindy